Criteria For Judging Digital Photos Jack Eyler



"Learn the rules well, so you know how to break them properly" Dalai Lama

The Basics of Judging Criteria

Technical Composition Subject Matter

Technical Elements to Consider

Proper Exposure: Focus, Sharpness, Detail, ISO, Shutter Speed, Aperture, Depth of Field, Brightness & Contrast-Highlights-Shadow

> Color - Cast - Saturation Usage of Light



Looks okay viewing on your view screen



Camera shake – to high ISO makes it grainy – blown out highlights Eyes should be in focus

Composition

Rule of Thirds Framing Viewpoint Balance Where is the Eye Lead?



Subject Matter

Informative Emotion-Mood-Feeling Symbolism Creativity Impact

Do I Like the Image?

Photography is an art form and is therefore subjective


A big part of judging an image is subjective

Ones own tastes, likes, dislikes and the way we see the world will influence how one likes or dislikes an image









Post Processing

A little tweaking to get to what your eyes saw is ok

A little sharpening, a little contrast adjustment, a little saturation


To much and the image looks fake

Post Processing

Minimal



Over Processed



Printing

Images entered for judging will be printed and mounted

Scoring System

There are many different point systems used for photo competitions 9 & 10 point usually for a local or club competition

100 point – advanced competition

Break Down of 9 Point Scoring

1. Disqualified: This score is used to disqualify a photograph that is of copyrighted material, a blatant copy of another photo or other artwork, or does not meet the requirements of the competition category.

2-3-4. Poor: The photo has at least one major defect, such as bad focus, gross exposure error, or very poor composition. A photo with one major defect that is otherwise okay should score a 4. A photo with multiple defects should score a 3. A photo that lacks any redeeming features should score a 2.

5. Okay: This photo meets the minimum technical standards, with good focus and exposure. The photo lacks strong impact, center of interest, or composition. Usually these photos are described as <u>snapshots</u>.

6. Good: This photo meets the minimum technical standards, with good focus and exposure and also shows originality and good composition. The photo lacks impact, center of interest, or has multiple subjects distracting elements.

7. Very Good: The photo has no technical deficiencies and shows good composition, strong impact, and has a compelling subject and center of interest.

8. Exceptional: The photo is excellent technically and worthy of special recognition because of extraordinary impact, composition, or portrayal of subject matter. This score is awarded to the top photos in most competitions.

9. Superior: The photo is technically perfect and equal to the "best of the best." It has all the attributes of the top photographs (i.e., strong impact, excellent composition) plus artistic merits (e.g., beauty, emotion) that make it worthy of public display. This score is rare in most competitions.



Poor 2-3 Out of focus Bad composition



OKAY 5 Meets minimal technical requirements No other elements





OKAY 5 Meets minimal technical standards Snapshot




Good 6

Meets technical standards Good composition

Good 6

Meets technical standards Interesting use of framing Good composition





Very Good – 7


No technical deficiencies, good composition, compelling subject

Exceptional 8

Beautifully Exposed

Exceptional Composition –

Rule of thirds, balance, leads eye, level horizon, design triangles



Don't let the rules stop your creativity

